Peer-to-Peer Systems

Internet Technologies and Applications

Contents

- Describing and Classifying P2P
- Resource Location in P2P
 - General concepts
 - Unstructured P2P Systems, e.g. Gnutella
 - Hierarchical P2P Systems, e.g. Fasttrack
 - Structured P2P Systems, e.g. DHTs, Chord and BitTorrent
- Comparing P2P Systems
- We focus on file sharing as example of P2P systems
 - Many other applications like distributed file systems, web caching, online gaming, distributed computing, ...

Motivation of P2P Systems

- The Internet enables large-scale distributed applications
 - Searching (Google), directories (Yahoo!), auctions (eBay), ...
 - Most of the applications use a centralised architecture
 - Information is stored centrally on company servers
 - Users (clients) access the information from servers
 - These centralised, distributed applications require significant development, infrastructure, maintenance and administration
 - In 2003, Google used cluster of 15,000 Linux workstations as search engine server
- An alternative to centralised distributed applications?
 - In recent years, peer-to-peer systems have provided large-scale distributed applications using decentralised architecture
 - File sharing applications most popular: Naptster, Gnutella, BitTorrent
 - No longer require large, complex centralised servers
 - For many applications, scalability, load-sharing and fault-tolerance of P2P systems makes them very attractive

Client/Server versus P2P

- Client/server systems are asymmetric and centralised
 - Clients request data or functionality from a server
 - To cope with large number of potential clients, server may be replicated (e.g. many physical servers, although conceptually only one server)
 - Disadvantages:
 - Single point of failure if server fails, the entire service is unusable
 - Bandwidth bottlenecks at server
 - Advantages:
 - Easy to control access to resources and functionality (including providing security)
 - Simple and efficient algorithms

- P2P systems are symmetric and decentralised
 - No distinction between clients and servers; a peer may act as either depending on current objective
 - Individual peers must cooperate with each other
 - Advantages:
 - No longer depend on a single server (no single point of failure)
 - Addition of new users, leads to new server and clients (scales well)
 - Disadvantages:
 - Complex algorithms needed
 - Hard to control access and provide security

Practical Benefits of P2P Systems

Storage

- Each peer stores some resources (files)
 - Large amounts of storage space available

Bandwidth

- No bottlenecks at central servers
- Can download parts of files from multiple sources

Knowledge

- Peers (users) may classify their resources, making searches easier
 - Similar to Yahoo! Directory classifying resources

Classifying P2P

- P2P systems include applications, protocols and algorithms
- Examples:
 - The Internet (IP) is a P2P system (although many Internet applications are client/server-based)
 - eBay at a user-level is a P2P system (although some protocols used are client/server-based)
- P2P applications may still use a client/server programming model
 - E.g. use TCP/IP sockets: a server process listens for connections, a client process initiates connections
- However, the peer computer will usually run both a server and client process

Classifying P2P by Detail

- Another classification of P2P systems is by the levels of detail (or generality) that they provide:
 - P2P Applications
 - Systems used for specific applications
 - Examples: Gnutella, Napster, Kazaa, ...
 - P2P Platforms
 - Provide generic architecture for building P2P applications
 - Example: JXTA platform
 - P2P Algorithms
 - Algorithms, especially for resource location, that are used by applications and platforms

Resource Location in P2P Systems

- Resource location is a fundamental problem of P2P systems
 - How do you locate a resource in a P2P network?
 - (In a centralised network, you go direct to the server)
- The problem:
 - Given a group of peers G, each peer has an address, p, and stores some resources, R(p), and each resource is identified by a key, k:
 - If you have a key, k, for resource r, find the peer p that stores the resource r
 - To do so, you need an index that maps keys (k) to peers (p)
 - A peer will not store the entire index, and hence must send requests to locate resources to its neighbours N
- Require two protocols to perform:
 - Network Maintenance: nodes can join/leave a group G
 - Data Management: peers can search/insert/delete resources from the group

Network Management Protocol

- If a new node n wants to join a group, the node must know an existing member p
 - Send a join message to p
 - If a new node joins the group the neighbourhood information and index information may be re-organised
- If a node n wants to leave a group, send a leave message to p (or all members of group)
 - Often, the leave is implicit, i.e. there is no leave message
 - E.g. a peer is turned off or fails or has no network connectivity

Data Management Protocol

- Managing resources:
 - search(k) should return the peers p that contain the resource r, where Key(r) = k
 - insert(k,r) should add a resource r with key k
 - delete(k) should delete the resource r, where Key(r) = k
- Implementation of Network and Data Management Protocols
 - Differs among different types of P2P systems

Implementation Choices

- Unstructured versus Structured
 - Unstructured: no information is kept about resources on other peers
 - Nodes are independent of each other; failure resistant
 - Structured: peers store information about other peers' resources
 - Search is much more efficient
- Flat versus Hierarchical
 - Flat: all nodes are equivalent (play same role)
 - Fully distributed, failure resistant
 - Hierarchical: some nodes have special functionality, e.g. only some nodes can search
 - Such is much more efficient
- Loosely versus Tightly Coupled
 - Tightly coupled: only one group of peers, and each peer has a static role in the group
 - Loosely coupled: System may evolve into many groups; role (and address) of peers may change over time

Napster

- History
 - One of the original file sharing applications, released in 1999
 - Reached between 25million and 40million users in 2000/2001
 - Shutdown in 2001/02 due to legal challenges and bankruptcy
- Napster was an application and protocol
- Characteristics
 - Directory based architecture
 - Clients send requests to central server to locate resources (not P2P)
 - Clients then access other peers directly (P2P)
 - Efficient, but lacks several of the benefits of other P2P systems (scalability, fault-tolerance)

Gnutella

• History:

- Created by two developers from Nullsoft in 2000
- Mainly used for exchanging files (originally intended for exchanging recipes)
- Protocol was reverse engineered from the software binary
- Gnutella is a P2P protocol (not an application)
 - Many client applications implement the Gnutella protocol
 - Morpheus, Limewire, Gnucleus, ...

Characteristics:

- Unstructured P2P system
- Flat architecture
- Loosely coupled

Gnutella Protocol

- Message types:
 - Network maintenance: Ping, Pong
 - Data management: Query, QueryHit, Push
- Message distribution
 - Messages are broadcast with Time To Live (TTL) decremented by 1 each time
 - If receive a message with TTL > 0 (and not received before), then forward message to all peers you have connections with
 - Responses to Query messages are sent along same path
- Joining the Gnutella network
 - A new peer, P, must contact an existing peer with a Ping message
 - There are dedicated servers that list known peers initially the new peer must contact one of these
 - Peers receiving Ping message can cache new peers, P, IP address/port and respond with Pong message including IP address, port and total size of files it shares
 - New peer, P, selects C (e.g. 4) of the peers who returned a Pong, and creates permanent connection to them
 - If connections to these C peers are lost, the P can find new peers to permanently connect to

Gnutella Protocol

Locating files:

- P sends a Query message to permanent peers, including search criteria
 - If a peer X can satisfy criteria, it returns QueryHit listing all matches
 - HTTP can then be used to access the file
 - Otherwise, forward message to all of X's permanent peers

List of peers:

- Peer P learns about peers from Ping/Pong, QueryHits and Push messages
 - P caches a list of peers for future use (e.g. if one of the C permanent connections fails)

Firewalls:

- If server peer is behind a firewall, requesting peer may not download file with HTTP
- Requesting peer sends Push message to server peer, indicating where the server peer can "push" the file to (e.g. upload)

Issues with Gnutella

- Simple broadcast of messages is inefficient
 - Example: if TTL is 7, and C is 4, a single Gnutella message may generate 26,240 messages in network
 - Every node that receives a request scans its local database (time consuming)
 - There are methods to improve the broadcast messaging:
 - Expanding ring search
 - Start with TTL=1. If no result found, set TTL=2 and try again. Then try TTL=3 and so on.
 - Random walker search
 - K random walkers are sent by requesting peer. Subsequent peers only send requests to one neighbour, but with high TTL.
 - Can greatly reduce the message overheard, but increases the search time

Fasttrack

- History:
 - Developed in 2001
 - Several of the Fasttrack networks (e.g. Grokster, Kazaa) have been shutdown or limited by legal suits
- Fasttrack is a P2P protocol (not application)
 - Clients implementing Fasttrack include: Kazaa, Grokster and iMesh
- Characteristics:
 - Hierarchical P2P system
 - Super-peer architecture

Super-Peer Architecture

- Aim to combine efficiency of centralised architecture (e.g. Napster) with robustness of flat architecture (e.g. Gnutella)
- Three types of peers:
 - Super-super-peers: used on startup to provide list of super-peers
 - Super-peers: maintain index information and forward messages between other super-peers (similar to Gnutella)
 - Ordinary peers: contact super-peers to advertise resources and access index information (i.e. search). Similar to a centralised approach
- Client software (e.g. Kazaa) can dynamically change node from peer to super-peer
 - Depends on computer and network speed; only powerful computers with high bandwidth will become super-peers

Distributed Hash Tables

History

- Motivated by disadvantages of Napster (centralised), Gnutella (inefficient) and similar P2P protocols for file sharing
- Research has been used for file sharing, instant messaging, distributed file systems, web caching and other fields
- DHTs are P2P algorithms (not protocol or application)
 - Chord, Pastry and Tapestry are specific DHT algorithms
 - BitTorrent is an example protocol/application that uses DHTs
 - Coral Content Distribution Network also uses DHTs

Characteristics

- Structured P2P system
- Flat architecture
- Tightly coupled

Chord: an example DHT

- N nodes in network
 - Aim to distribute files amongst the nodes, and locate the files
- Consistent hashing is used to assign ID's to nodes and resources
 - SHA-1 hash of node IP address produces 160-bit ID
 - SHA-1 has of file name produces 160-bit key, k
- Visualise nodes as circle, ordered by ID
- Resource with key k is stored at node with ID = k
 - If node with ID = k does not exist, resource is stored at node with next highest ID
- Node n joins network:
 - Need to reassign keys from successor(n)
- Node *n* leaves the network:
 - Need to reassign keys to successor(n)

Chord: Inserting and Searching

- To insert data, insert(data)
 - Node calculates hash of data (e.g. the file) to get k
 - Routing is used to find the node that stores key $k (node_k)$
 - Data is stored on the node
- To search for data, search(k)
 - Node calculates hash of data to get k
 - Routing is used to find the node that stores k
 - Any access method (e.g. HTTP) is used to retrieve data from node_k

Chord: Routing

Simple Routing

- Each node n maintains route to successor(n)
 - Node n knows the IP address/port number of successor(n)
- A simple (but naïve) approach is to then try to find key by checking each subsequent successor
 - Example: node 0 knows the IP address/port of node 1; node 1 knows IP address/port of node 3; and so on
 - But may have to traverse all nodes to find key
- But can provide more efficient search than this (at expensive of maintain more connections)

Routing in Chord

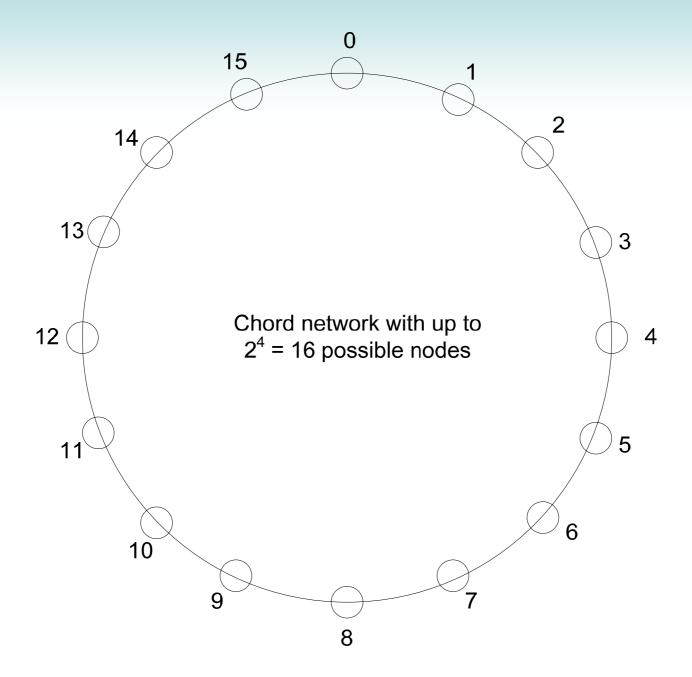
- Each node n maintains route to first node that succeeds n by 2ⁱ⁻¹
 - Example: node 0 knows route to 1, 2, 4, 8 (or next subsequent node if does not exist); node 1 knows route to 2, 3, 5, 9; and so on
- Search queries are sent to closest node to the requested key k

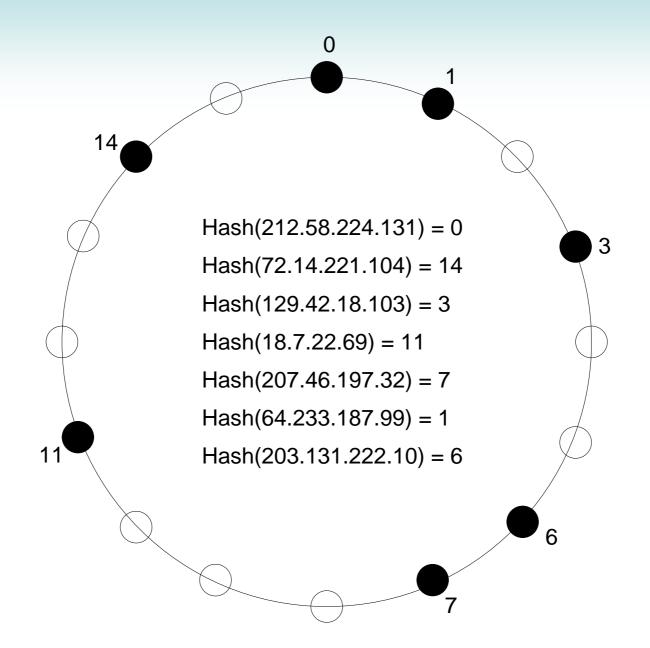
Chord: Routing Example

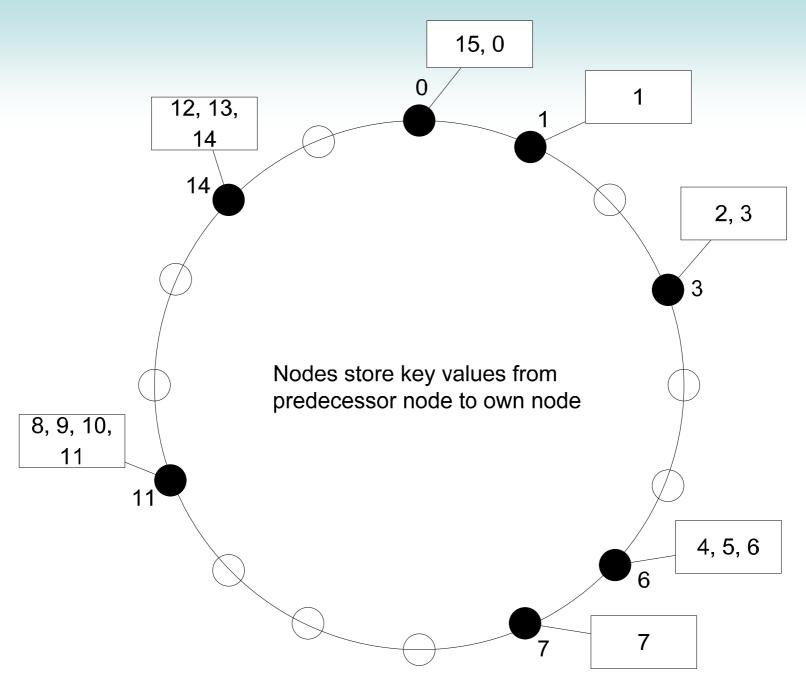
- Node 0 routing (or finger) table:
 - Start = 1; Interval = 1 → 1; Successor = 1
 - Start = 2; Interval = $2 \rightarrow 3$; Successor = 3
 - Start = 4; Interval = $4 \rightarrow 7$; Successor = 7
 - Start = 8; Interval = 8 \rightarrow 15; Successor = 9
- (The 3rd line can be read as: "in order to find a node with key 4, 5, 6 or 7, then send to node 7")
- Node 9 routing (or finger) table:
 - Start = 10; Interval = $10 \rightarrow 10$; Successor = 11
 - Start = 11; Interval = 11 → 12; Successor = 11
 - Start = 13; Interval = $13 \rightarrow 0$; Successor = 14
 - Start = 1; Interval = 1 → 8; Successor = 1

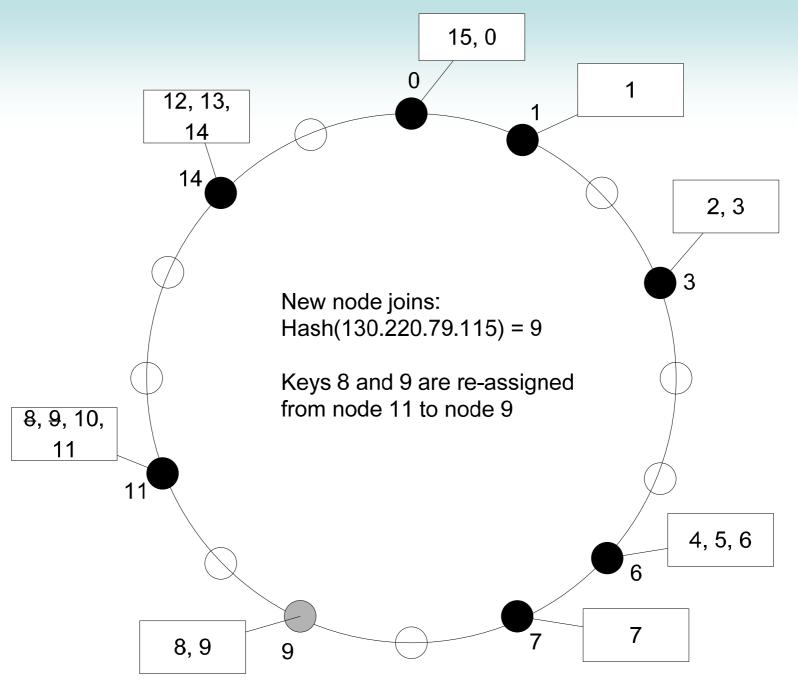
Chord: Routing Example

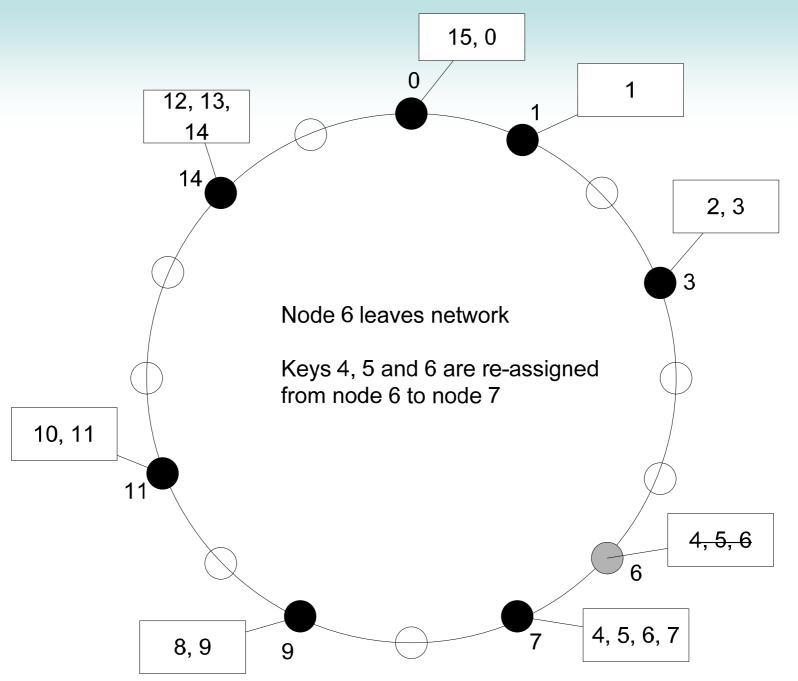
- Assume a search(k=13) is performed at node 0
 - Node 0 knows node 9 has coverage of the keys from 8 to 15
 - Node 0 sends a search message to node 9
 - Node 9 does not have the data with key 13
 - Node 9 knows node 14 has coverage of the keys from 13 to 0
 - Node 9 sends a search message to node 14
 - Node 14 has the data with key 13
 - Node 14 responds directly to node 0
 - Assumes the original search query includes node 0's IP address/port
- Key benefits:
 - A node stores information about a small number of other nodes
 - Routes to m nodes, if there are up to 2^m nodes in the network
 - This is good reduces amount of maintenance between nodes
 - A node can quickly locate the resource

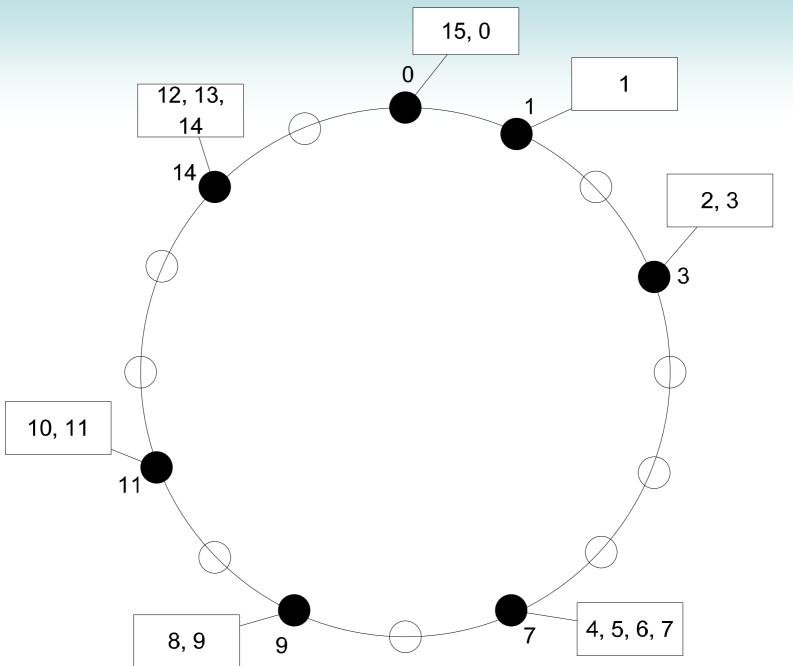


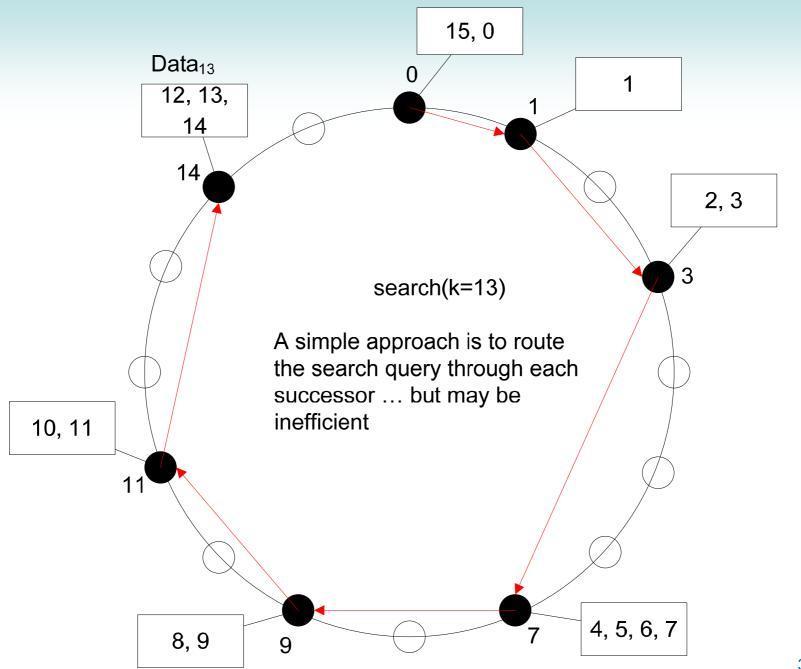


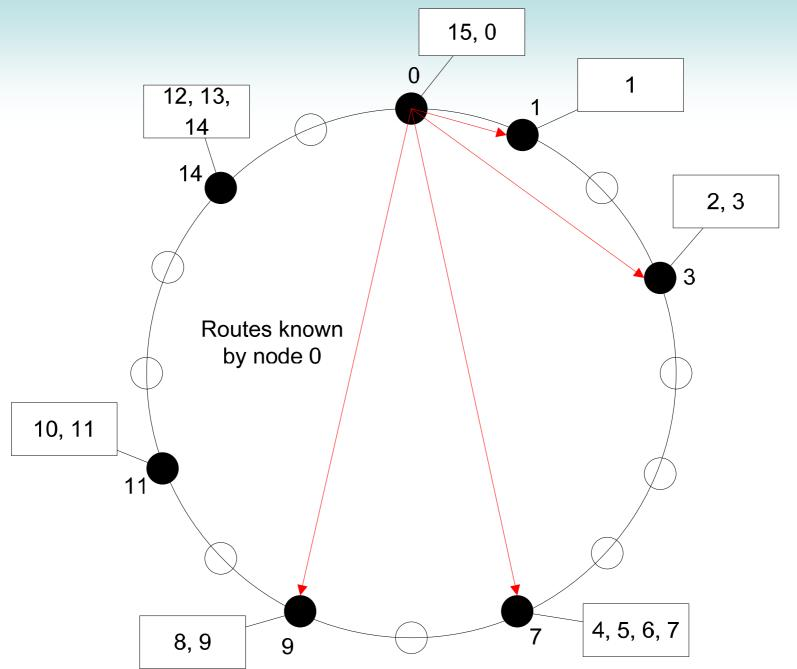


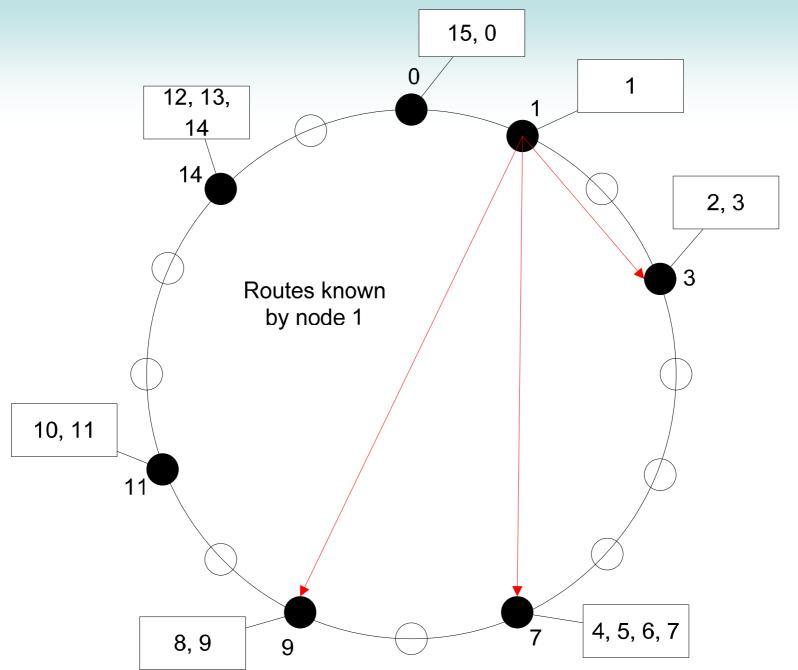


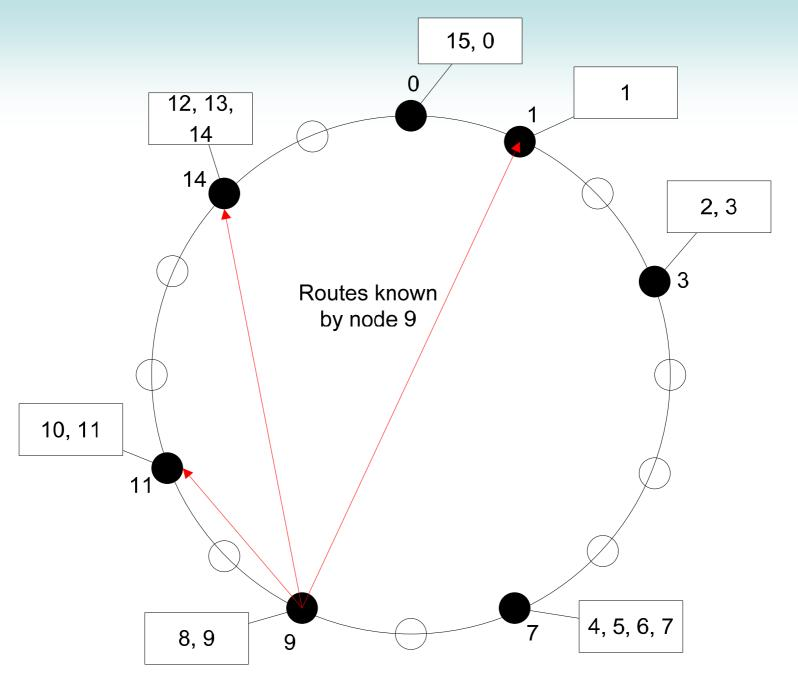


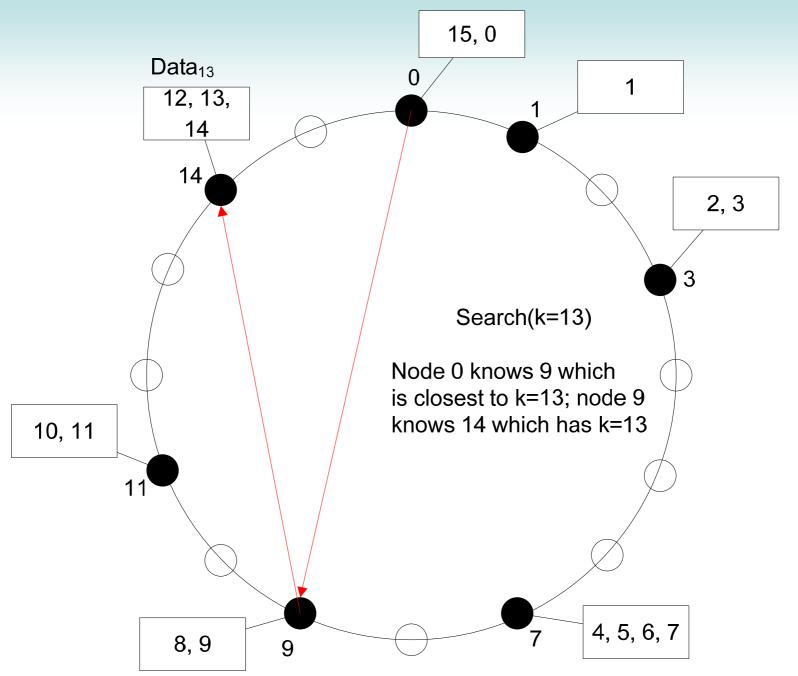












Performance Comparison of P2P Techniques

Approach	Latency	Messages	Update cost	Storage
Unstructured (Gnutella)	log(n)	n	1	1
Directory Server (Napster)	1	1	1	n (max), 1 (avg)
Full replication	1	1	n	n
Super-peers (Fasttrack)	log(c)	С	1	C (max), 1 (avg)
DHT (Chord)	log(n)	log(n)	log(n)	log(<i>n</i>)

Comparison of P2P Techniques

Search Capabilities

- Currently, unstructured and hierarchical P2P systems (e.g.
 Napster, Gnutella, Fasttrack) support any type of search criteria
 - E.g. a search phrase is handled locally on a peer it can use traditional database and pattern matching techniques
 - search(thammasat) can return all data that contains "thammasat" or related to "thammasat"
 - This is one reason for their popularity, despite lower performance
- Structured techniques like DHTs are limited by the structure of keys used
 - In basic form, only support equality predicate
 - E.g. search(k) will only return data that has exact key k
- There are techniques in development to enhance structured techniques for better search criteria

Comparison of P2P Techniques

Replication

- Many peers in P2P networks are unreliable, offline
- The data may be replicated in the network to make it more accessible
- Natural replication occurs in Gnutella, Napster etc. because after peers download a file, they then make it available for others to download
- Unstructured networks like Chord, Pastry can support or controlled replication of data
 - E.g. insert(data,k) in Chord stores copies of the data at multiple nodes

P2P Issues

Security

- Most systems have minimal or no security mechanisms
- Trust and reputation management is needed
 - Need to be able to trust peers to provide accurate results and data
 - Reputation schemes allow peers to gain positive/negative feedback
- Anonymity versus Identification
 - Anonymity: try to hide who is accessing resources, provide free-speech
 - E.g. Freenet makes it very hard for tracing where data came from; hence hard to legally prove who is storing/distributing illegal content
 - Identification: necessary in commercial systems to manage access and trust
- Denial of service attacks
 - E.g. False routing information in Chord can make the system useless (cannot find keys)
 - E.g. easy to flood a Gnutella network, severely reducing performance